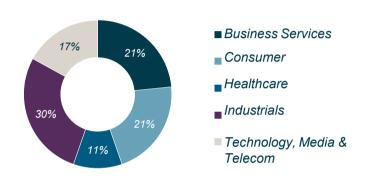
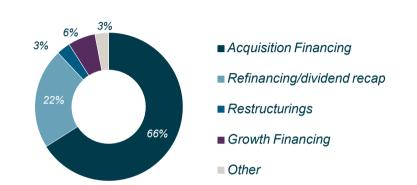
Record year for Lincoln International in Europe

Lincoln's Capital Advisory Group completes 47 European financing transactions, a 47% increase over the previous year

European CAG deals by sector

European CAG deals by transaction type*





47% Increase in capital raise transactions by volume

\$3.5bn

Facilities arranged


20+ **Professionals** across Europe

Business Services












*Excludes staple financings



Record year for Lincoln International in Europe


Lincoln's Capital Advisory Group completes 47 European financing transactions, a 47% increase over the previous year

Consumer











47%
Increase in capital raise transactions by volume

\$3.5bn

Facilities arranged

Healthcare
















Record year for Lincoln International in Europe

Lincoln's Capital Advisory Group completes 47 European financing transactions, a 47% increase over the previous year

Industrials












47%
Increase in capital raise transactions by volume

\$3.5bn

Facilities arranged

Technology, Media & Telecom











20+
Professionals across Europe

